The 2023 Adverse Effect Wage Rate Rule

> APPLIES TO JOB ORDERS (ETA-790A) FILED ON OR AFTER MARCH 30, 2023

Changes the methodology for how the AEWR is calculated:

- ▶ The 6 FLS job codes remain;
- However, now OEWS job codes can be issued by the SWA or Department of Labor depending on duties in the Job Order.
- What is the OEWS? Occupational Employment and Wage Statistics
 - A national non-farm survey of wages conducted by BLS;
 - A three-year running average reported in May of each year.

▶ The AEWR hierarchy for FLS job codes:

- If the duties are wholly in one of the FLS job codes, the annual field and livestock workers (combined) wage for the state or territory is issued. This is the traditional AEWR.
 - ► 45-2041 Graders and Sorters, Agricultural Products.
 - ► 45-2091 Agricultural Equipment Operators.
 - ▶ 45-2092 Farmworkers and Laborers, Crop, Nursery, and Greenhouse.
 - ▶ 45-2093 Farmworkers, Farm, Ranch, and Aquacultural Animals.
 - ▶ 53-7064 Packers and Packagers, Hand.
 - ► 45-2099 Agricultural Workers, All Other.
- ▶ This wage is updated annually in December/January.

- The AEWR hierarchy for OEWS job codes:
 - If some of the duties in the Job Order overlap with OEWS job duties, the SWA will issue both the FLS job code and an OEWS job code.
 - The wage associated with the OEWS job code is the mean wage for the state as reported by BLS.
 - This wage is updated annually in May, and a notice will be published by OFLC in the Federal Register before July 1 each year.

Which wage do I have to pay?

- As always you must pay whichever wage is the highest at the time the work is being performed.
- For example, a Job Order in California that is coded with both the farmworker job code and the shuttle drivers and chauffeurs job code will pay the FLS AEWR, \$19.75, since that is higher than the OEWS AEWR, \$19.35.
- However, if on July 1, 2023 DOL publishes updated OEWS wages and the shuttle drivers and chauffeurs job code increases to \$19.76 or higher, you will have to increase the wage paid to the OEWS AEWR—for everyone in your job order!

OEWS Home

>>

-

<u>f</u>

0

0

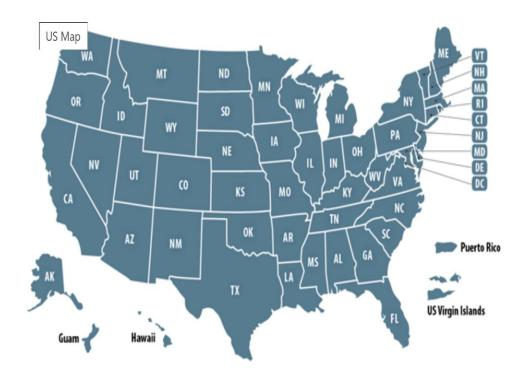
7

+

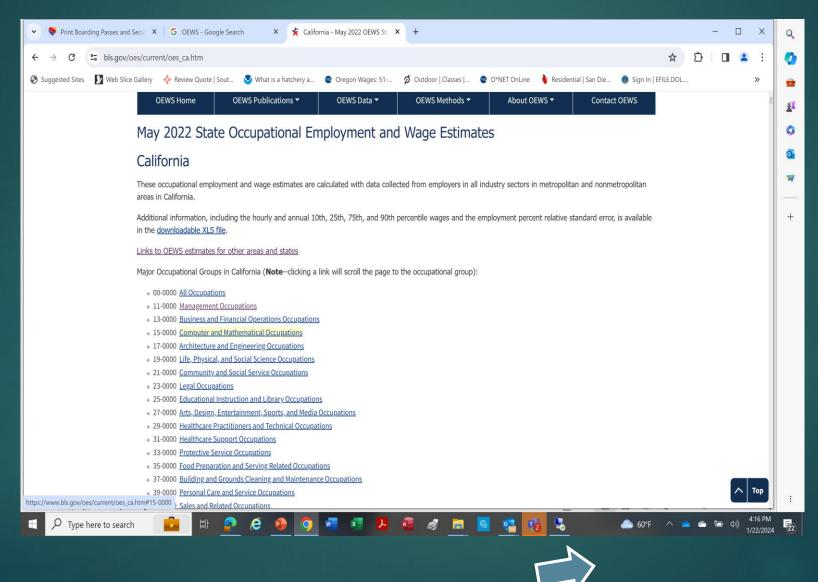


May 2022 State Occupational Employment and Wage Estimates

To view occupational employment and wage estimates for a state, district, territory, or commonwealth, click on the abbreviation on the map below or scroll down to the alphabetical list.



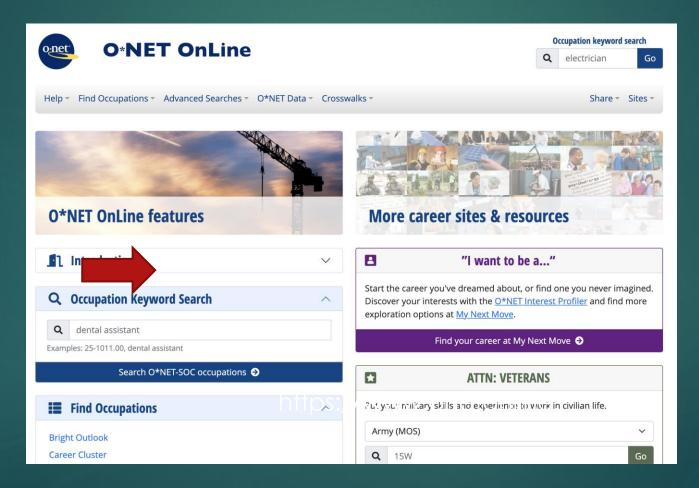
How to Look up the OEWS Wage



Mean Hourly Wage (Not Median)

💌 📚 Print Boarding Passes and Secul X 🔓 OEWS - Google Search X 🛠 California - May 2022 OEWS St: X + - 🗆 X									Q							
← → C 😁 bls.gov/oe	s/current/oes	_ca.htm#53-0000										☆	È		1 :	•
📀 Suggested Sites 🚺 Web Slice Gallery 💠 Review Quote Sout 🥸 What is a hatchery a 👄 Oregon Wages: 51 💋 Outdoor Classes 👄 O*NET OnLine 🔖 Residential San Die 💿 Sign In EFILE.DOL 🚿										-						
	53-0000	Transportation and Material Moving Occupations	major	1,537,150	0.5%	87.161	0.95	\$19.27	\$22.54	\$46,880	0.5%					<u>±</u> ĭ
	53-1041	Aircraft Cargo Handling Supervisors	detail	1,160	5.4%	0.066	1.23	\$25.78	\$30.50	\$63,440	2.2%					0
	53-1047	First-Line Supervisors of Transportation and Material Moving Workers, Except Aircraft Cargo Handling Supervisors	detail	66,180	1.6%	3.753	0.94	\$28.37	\$30.03	\$62,450	0.8%					⊡ <i>▼</i>
	53-2011	Airline Pilots, Copilots, and Flight Engineers	detail	9,670	0.6%	0.548	0.91	<u>(4)</u>	.(4).	\$252,110	2.2%					+
	53-2012	Commercial Pilots	detail	4,660	6.4%	0.264	0.80	.(4).	.(4).	\$142,350	3.8%					
	53-2021	Air Traffic Controllers	detail	2,350	5.8%	0.133	0.93	\$64.25	\$65.06	\$135,320	3.5%					
	53-2022	Airfield Operations Specialists	detail	3,280	9.0%	0.186	1.87	\$22.72	\$25.76	\$53,580	1.6%					
	53-2031	Elight Attendants	detail	13,060	0.7%	0.740	1.01	<u>(4)</u>	.(4)	\$73,570	0.5%					
	53-3011	Ambulance Drivers and Attendants, Except Emergency Medical Technicians	detail	520	18.8%	0.029	0.44	\$16.36	\$18.19	\$37,830	3.1%					
	53-3031	Driver/Sales Workers	detail	49,280	8.2%	2.795	0.84	\$18.62	\$20.89	\$43,460	2.4%					
	53-3032	Heavy and Tractor-Trailer Truck Drivers	detail	186,140	2.7%	10.555	0.79	\$24.99	\$26.37	\$54,850	0.7%					
	53-3033	Light Truck Drivers	detail	125,940	2.1%	7.141	1.00	\$20.99	\$23.19	\$48,230	0.6%					
	53-3051	Bus Drivers, School	detail	15,980	4.4%	0.906	0.37	\$23.95	\$24.27	\$50,480	1.2%					
	53-3052	Bus Drivers, Transit and Intercity	detail	21,150	2.8%	1.199	1.25	\$28.08	\$28.58	\$59,450	0.7%					
	53-3053	Shuttle Drivers and Chauffeurs	detail	21,840	4.2%	1.238	0.91	\$17.64	\$19.35	\$40,250	1.0%					
	53-3054	Taxi Drivers	detail	530	37.9%	0.030	0.32	\$15.15	\$17.38	\$36,150	5.1%					
	53-4011	Locomotive Engineers	detail	2,900	25.9%	0.164	0.67	\$31.79	\$34.27	\$71,270	7.7%					
	53-4013	Rail Yard Engineers, Dinkey Operators, and Hostlers	detail	430	12.6%	0.024	1.34	\$31.94	\$27.55	\$57,300	3.3%			/	\ Тор	:
🔳 🔎 Type here to search 💼 🖬 🧟 🙆 🚱 🚱 😨 💶 💶 遇 🖉 📾 🖳 🔩 🔂 🔂 📩 📩 58°F 🔨 🛥 🛥 🕬 12.07 AM (1/23/2024)																

How to determine if you have OEWS job duties



How to determine if you have OEWS job duties



 Occupation keyword search

 Q
 electrician
 Go

Help - Find Occupations - Advanced Searches - O*NET Data - Crosswalks -

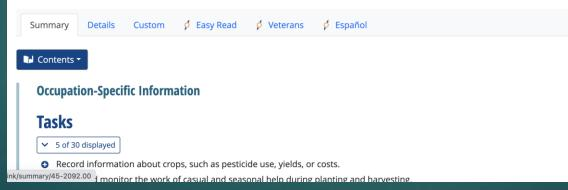
Shar	e 🔹 Si	ites 🔻
------	--------	--------

Dipdated 2023

Farmworkers and Laborers, Crop, Nursery, and Greenhouse

Manually plant, cultivate, and harvest vegetables, fruits, nuts, horticultural specialties, and field crops. Use hand tools, such as shovels, trowels, hoes, tampers, pruning hooks, shears, and knives. Duties may include tilling soil and applying fertilizers; transplanting, weeding, thinning, or pruning crops; applying pesticides; or cleaning, grading, sorting, packing, and loading harvested products. May construct trellises, repair fences and farm buildings, or participate in irrigation activities.

Sample of reported job titles: Farm Laborer, Farmer, Field Irrigation Worker, Gardener, Greenhouse Worker, Grower, Harvester, Nursery Worker, Orchard Worker, Picker



How to determine if you have OEWS job duties

Contents - splayed

Record information about crops, such as pesticide use, yields, or costs.

- O Direct and monitor the work of casual and seasonal help during planting and harvesting.
- Participate in the inspection, grading, sorting, storage, and post-harvest treatment of crops.
- O Harvest plants, and transplant or pot and label them.
- Repair and maintain farm vehicles, implements, and mechanical equipment.
- Harvest fruits and vegetables by hand.
- Set up and operate irrigation equipment.
- Inform farmers or farm managers of crop progress.
- Identify plants, pests, and weeds to determine the selection and application of pesticides and fertilizers.
- Operate tractors, tractor-drawn machinery, and self-propelled machinery to plow, harrow and fertilize soil, or to plant, cultivate, spray and harvest crops.
- G Load agricultural products into trucks, and drive trucks to market or storage facilities.
- Clean work areas, and maintain grounds and landscaping.
- Sell and deliver plants and flowers to customers.
- Sow grass seed, or plant plugs of grass.
- G Regulate greenhouse conditions, and indoor and outdoor irrigation systems.
- Cut, roll, and stack sod.
- Feel plants' leaves and note their coloring to detect the presence of insects or disease.
- Provide information and advice to the public regarding the selection, purchase, and care of products.
- O Maintain and repair irrigation and climate control systems.
- O Dig, cut, and transplant seedlings, cuttings, trees, and shrubs.
- G Record information about plants and plant growth.
- Maintain inventory, ordering materials as required.
- O Dig, rake, and screen soil, filling cold frames and hot beds in preparation for planting.
- Inspect plants and bud ties to assess quality.
- Trap and destroy pests, such as moles, gophers, and mice, using pesticides.
- O Move containerized shrubs, plants, and trees, using wheelbarrows or tractors.
- O Tie and bunch flowers, plants, shrubs, and trees, wrap their roots, and pack them into boxes to fill orders.
- Haul and spread topsoil, fertilizer, peat moss, and other materials to condition soil, using wheelbarrows or carts and shovels.
- Repair farm buildings, fences, and other structures.
- Plant, spray, weed, fertilize, water, and prune plants, shrubs, and trees, using gardening tools.

Examples of common non-Magic 6 occupations and wages through June 30, 2024:

- Shuttle drivers: SOC 53-3053: \$19.35/hr.
- First-Line Supervisors (Farm, Fish, Forestry Workers): SOC 45-1011: \$27.69/hr.
- Farm Equipment Mechanics & Service Technicians: SOC 49-3041: \$25.53/hr.
- Heavy Tractor-Trailer Truck Drivers: SOC 53-3032: \$26.37/hr.
- Construction Laborer: SOC 47-2061: \$27.03/hr.

What we are seeing at OFLC

- FAQ Round 2: July 11, 2023: Important examples of AEWR rule implementation
- Recent trend back to SOC 45-2092 even if driving passenger vans
- DOL and EDD inconsistencies on assigning SOC codes
 - Mechanics
 - Machinists
 - Food Preparation Workers
 - Row Boss, Crew Leaders
 - Bus drivers on farms

AEWR Rule and Wage & Hour

To Be Determined!

Questions?